

Practical Course: Vision Based Navigation

Lecture 1: Introduction, 3D Geometry and Lie Groups

Dr. Vladyslav Usenko, Nikolaus Demmel, David Schubert Prof. Dr. Daniel Cremers



Version: 29.04.2020

Tur Uhrenturm



Introduction

Applications of Navigation Algorithms









٦Ш

Sensors for Navigation

ТЛП

- Sensor provide the way to measure the state of the environment
- Interoseptive sensors: accelerometer, gyroscope ...
- Exteroceptive sensors: camera, laser rangefinder, GPS ...
















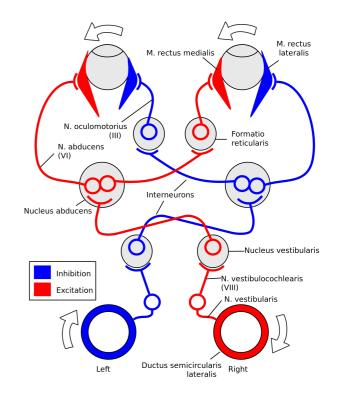
Benefits of Cameras

ТЛП

- Cheap
- Low power
- Lightweight
- Widely commercially available
- Passive (no interference)

Very similar to human sensors





Vestibulo-ocular reflex Source: Wikipedia

Types of cameras

- Cameras
 - Monocular
 - Stereo
 - RGB-D
 - Event camera,
 - ...

Ambiguity in mono vision: small + close or large + far away?





Monocular camera



Stereo camera




RGB-D (depth) camera

ТЛП

Stereo Cameras

ТUП



Stereo vision estimates the depth from disparity



Moving stereo: disparity can be estimated in the motion

Content of the Practical Course

You will implement three main components distributed in 5 exercises:

- Camera Calibration
- Structure from Motion (SfM)
- Visual Odometry (VO)

Implementation is done using:

- C++
- Eigen for linear algebra
- Sophus for Lie groups
- OpenGV for multiple view geometry algorithms
- Ceres for optimisation
- Pangolin for visualisation
- Git
- Supported OS: Ubuntu 18.04, Mac OS >= 10.14

The code is optimised for easy understanding and prototyping. We rely on Ceres auto-differentiation to compute Jacobians (slower than analytical Jacobians, but much lower development efforts).

Camera Calibration

ТШ


Before Optimization:




After Optimization:



Structure from Motion (SFM)








Snavely N, Seitz SM, Szeliski R. Photo tourism: exploring photo collections in 3D. InACM Siggraph 2006 Papers 2006 Jul 1 (pp. 835-846).

Agarwal S, Snavely N, Seitz SM, Szeliski R. Bundle adjustment in the large. In European conference on computer vision 2010 Sep 5 (pp. 29-42). Springer, Berlin, Heidelberg.

ТШ

What You Will Implement (SFM)

camera_candidates add_camera add_landmarks optimize remove_outliers save_map load_map



ТШ

Visual Odometry / SLAM





ORB-SLAM2: an Open-Source SLAM System for Monocular, Stereo and RGB-D Cameras

Raúl Mur-Artal and Juan D. Tardós

raulmur@unizar.es

tardos@unizar.es

What You Will Implement (VO)

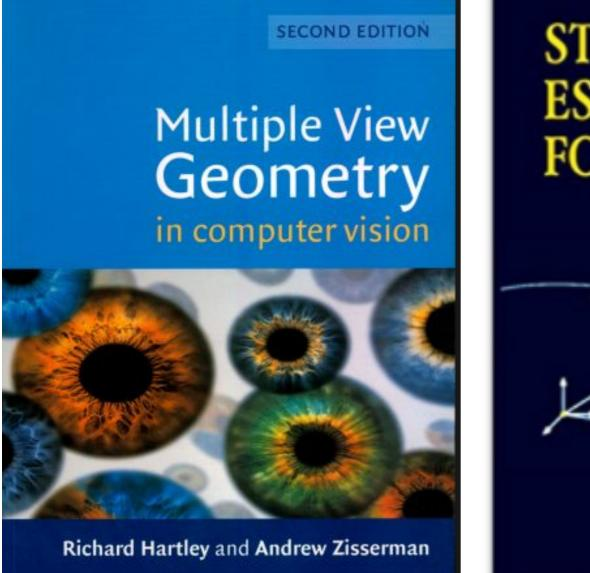




D

Recommended Literature






CAMBRIDGE

STATE ESTIMATION FOR ROBOTICS

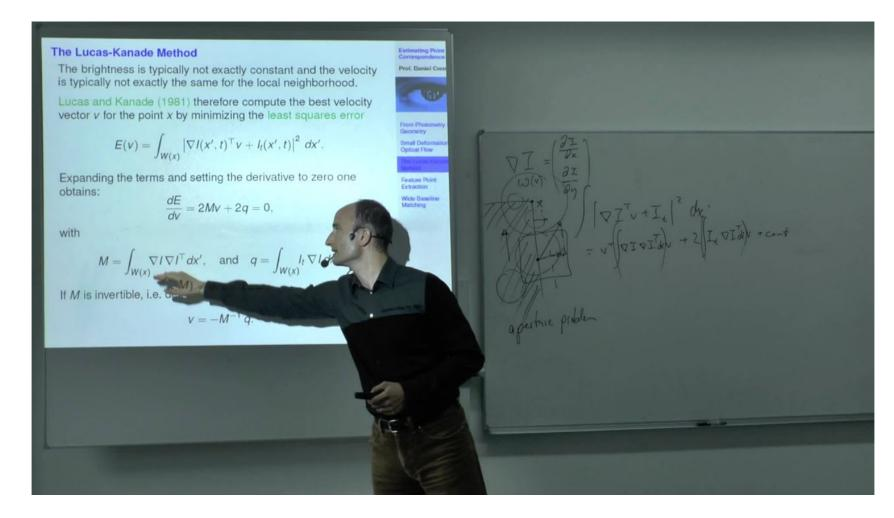
Copyrighted Material



Hartley and Zisserman, Multiple view geometry in computer vision

Timothy Barfoot, State estimation for robotics (Link)

Multiple View Geometry



Multiple View Geometry Lecture Prof. Dr. Daniel Cremers TU München

https://www.youtube.com/watch?v=RDkwklFGMfo&list=PLTBdjV_4f-EJn6udZ34tht9EVIW7lbeo4

Due to the issues with camera exposure we encourage you to download and follow the PDF version of the slides (link in the description of the corresponding lecture)



3D Geometry and Lie Groups

Vector Space



A set V is called a **linear** or **vector space** over the field \mathbb{R} if it is closed under vector summation + : $V \times V \rightarrow V$

and under scalar multiplication

$$\cdot : \mathbb{R} \times V \to V$$

i.e. $\alpha v_1 + \beta v_2 \in V, \forall v_1, v_2 \in V, \forall \alpha, \beta \in \mathbb{R}$. With respect to addition (+) it forms a commutative group (neutral element 0, inverse element -v). Scalar multiplication respects the structure of $\mathbb{R} : \alpha(\beta v) = (\alpha \beta)v$. Multiplication and addition respect the distributive law:

$$(\alpha + \beta)v = \alpha v + \beta v$$
 and $\alpha(v + u) = \alpha v + \alpha u$

Example: $V = \mathbb{R}^n$, $v = (x_1, \dots, x_n)^T$.

A subset $W \in V$ of a vector space V is called **subspace** if $0 \in W$ and W is closed under + and \cdot (for all $\alpha \in \mathbb{R}$).

In this course we use Eigen Library to represents vectors and matrices. Please have a look at the Eigen Quick Reference Guide.

Linear Independence and Basis

The spanned subset of a set of vectors $S = \{v_1, \dots, v_k\} \in V$ is the subspace formed by all linear combinations of these vectors:

$$span(S) = \{ v \in V | v = \sum_{i=1}^{k} \alpha_i v_i \}$$

The set S is called **linearly independent** if:

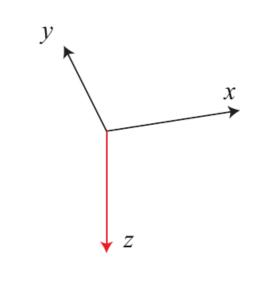
$$\sum_{i=1}^{k} \alpha_i v_i = 0 \implies \alpha_i = 0 \,\forall i$$

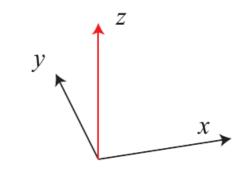
in other words: if none of the vectors can be expressed as a linear combination of the remaining vectors. Otherwise the set is called **linearly dependent**.

A set of vectors $B = \{v_1, \dots, v_n\}$ is called a **basis of V** if it is linearly independent and if it spans the vector space *V*. A basis is a maximal set of linearly independent vectors.

Right handed

Left handed





Inner Product



On $V = \mathbb{R}^n$, once can define the canonical inner product for the canonical basis $B = I_n$ as

$$\langle x, y \rangle = x^T y = \sum_{i=1}^n x_i y_i$$

which induces the standard L_2 norm or Euclidean norm

$$|x|_{2} = \sqrt{x^{T}x} = \sqrt{x_{1}^{2} + \ldots + x_{n}^{2}}$$

Two vectors *v* and *w* are **orthogonal** iff $\langle v, w \rangle = 0$.

```
#include <iostream>
#include <iostream>
#include <Eigen/Dense>
using namespace Eigen;
using namespace std;
int main()
{
    Vector3d v(1,2,3);
    Vector3d w(0,1,2);
    cout << "Dot product: " << v.dot(w) << endl;
}</pre>
```

Three-dimensional Euclidean Space

The three-dimensional Euclidean space \mathbb{E}^3 consists of all points $p\in\mathbb{E}^3$ characterised by coordinates

$$X = (X_1, X_2, X_3) \in \mathbb{R}^3$$
,

such that \mathbb{E}^3 can be identified with \mathbb{R}^3 . That means we talk about points (\mathbb{E}^3) and coordinates (\mathbb{R}^3) as if they were the same thing. Given two points *X* and *Y*, one can define a **bound vector** as

$$v = X - Y \in \mathbb{R}^3.$$

Considering this vector independent of its base point Y makes it a **free vector**. The set of free vectors $v \in \mathbb{R}^3$ forms a linear vector space. By defining \mathbb{E}^3 and \mathbb{R}^3 , one can endow \mathbb{E}^3 with a scalar product, a norm and a metric.

Cross Product & Skew-Symmetric Matrices



On \mathbb{R}^3 one can define a cross product

$$\times : \mathbb{R}^{3} \times \mathbb{R}^{3} \to \mathbb{R}^{3} : \ u \times v = \begin{pmatrix} u_{2}v_{3} - u_{3}v_{2} \\ u_{3}v_{1} - u_{1}v_{3} \\ u_{1}v_{2} - u_{2}v_{1} \end{pmatrix} \in \mathbb{R}^{3},$$

which is a vector **orthogonal to** *u* **and** *v*. Since $u \times v = -v \times u$, the cross product introduces and **orientation**. Fixing *u* induces a linear mapping $v \rightarrow u \times v$ which can be represented by the **skew-symmetric matrix** such that $\hat{u}v = u \times v$:

$$\hat{u} = \begin{pmatrix} 0 & -u_3 & u_2 \\ u_3 & 0 & -u_1 \\ -u_2 & u_1 & 0 \end{pmatrix} \in \mathbb{R}^{3 \times 3}.$$

In turn, every skew symmetric matrix $M = -M^T \in \mathbb{R}^3$ can be identified with a vector $u \in \mathbb{R}^3$.

```
#include <Eigen/Dense>
using namespace Eigen;
using namespace std;
int main()
{
    Vector3d v(1,2,3);
    Vector3d w(0,1,2);
    cout << "Cross product:\n" << v.cross(w) << endl;
}</pre>
```

#include <iostream>

Linear Transformation and Matrices

Linear algebra studies the properties of linear transformations between linear spaces. Since these can be represented bu matrices, linear algebra studies the properties of matrices. A **linear transformation** L between two linear spaces V and W is a map $L : V \rightarrow W$ such that:

$$L(x + y) = L(x) + L(y) \ \forall x, y \in V,$$
$$L(\alpha x) = \alpha L(x) \ \forall x \in V, \alpha \in \mathbb{R}.$$

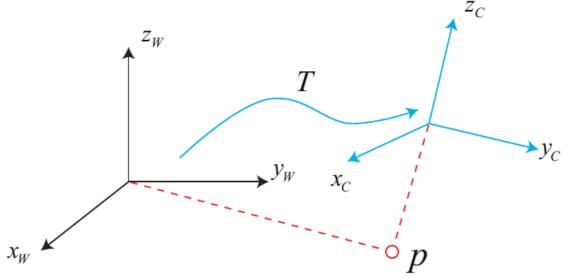
Due to the linearity the action of *L* on the space *V* is uniquely defined by its actions on the basis vectors of *V*. In the canonical basis $\{e_1, \ldots, e_n\}$ we have:

$$L(x) = Ax \ \forall x \in V,$$

where

$$A = (L(e_1), \dots L(e_n)) \in \mathbb{R}^{m \times n}.$$

The set of all real $m \times n$ matrices is denoted by $\mathcal{M}(m, n)$. In the case of m = n, the set $\mathcal{M}(m, n) = \mathcal{M}(m)$ forms a **ring** over the field \mathbb{R} , i.e. it is closed under matrix multiplication and summation.



The Linear Groups GL(n) and SL(n)

ТШП

There exist certain sets of linear transformations which form a group.

A group is a set *G* with an operation $\circ : G \times G \rightarrow G$ such that:

- 1. closed: $g_1 \circ g_2 \in G \ \forall g_1, g_2 \in G$,
- 2. assoc.: $(g_1 \circ g_2) \circ g_3 = g_1 \circ (g_2 \circ g_3) \ \forall g_1, g_2, g_3 \in G$,
- 3. neutral: $\exists e \in G : e \circ g = g \circ e = g \ \forall g \in G$,
- 4. inverse: $\exists g^{-1} \in G : g \circ g^{-1} = g^{-1} \circ g = e \ \forall g \in G$.

Example: All invertible (non-singular) real $n \times n$ matrices form a group with respect to matrix multiplication. This group is called the **general linear group** GL(n). It consists of all $A \in \mathcal{M}(n)$ for which

$$\det(A) \neq 0$$

All matrices $A \in GL(n)$ for which det(A) = 1 for a group called **special linear group** SL(n). The inverse of A is also in this group as $det(A^{-1}) = det(A)^{-1}$

Matrix Representation of Groups



A group G has a **matrix representation** if there exists and injective transformation:

 $R: G \to GL(n),$

which **preserves the group structure** of *G*, that is inverse and composition are preserved by the map:

$$R(e) = I_{n \times n}, R(g \circ h) = R(g)R(h) \ \forall g, h \in G.$$

Such a map R is called a **group homomorphism**.

The idea of matrix representations of a group is that they allow to analyse more abstract groups by looking at the properties of the respective matrix group. Example: The rotations of an object form a group as there exists a neutral element (no rotation) and an inverse (the inverse rotation) and any concatenation of rotations is again a rotation (around a different axis). Studying the properties of the rotation group is easier if rotations are represented by respective matrices.

```
#include <iostream>
#include <Eigen/Dense>
using namespace Eigen;
int main()
{
 Matrix2d mat;
 mat << 1, 2,
         3, 4;
 Vector2d u(-1,1), v(2,0);
  std::cout << "Here is mat*mat:\n" << mat*mat << std::endl;</pre>
  std::cout << "Here is mat*u:\n" << mat*u << std::endl;</pre>
  std::cout << "Here is u^T*mat:\n" << u.transpose()*mat << std::endl;</pre>
  std::cout << "Here is u^T*v:\n" << u.transpose()*v << std::endl;</pre>
 std::cout << "Here is u*v^T:\n" << u*v.transpose() << std::endl;</pre>
 std::cout << "Let's multiply mat by itself" << std::endl;</pre>
  mat = mat*mat;
  std::cout << "Now mat is mat:\n" << mat << std::endl;</pre>
}
```

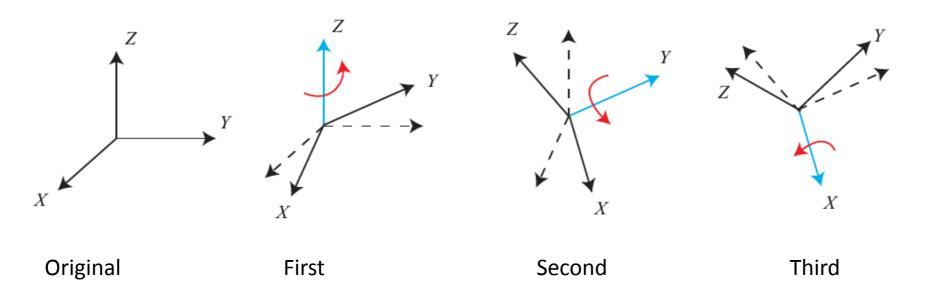
Representations of Rotation

- Rotation representations
 - SO(3) matrices
 - Rotation vectors (angle-axis)
 - Euler angles
 - Quaternions

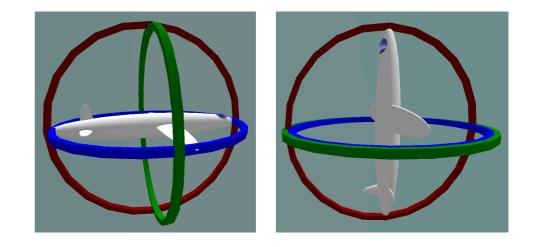
For more rotation representations and conversions see: <u>https://en.wikipedia.org/wiki/Rotation_formalisms_in_three_dimensions</u>

Euler Angles

Any rotation can be decomposed into three principal rotations



- Reasons not to use:
 - Hard to combine rotations
 - 12 different conventions exist (however yaw-pitch-roll is the most used one)
 - Singularities are bad for optimisation.
- Gimbal lock
 - Singularity always exist if we want to use 3 parameters to describe rotation
 - Degree-of-Freedom is reduced in singular case
 - In yaw-pitch-roll order, when pitch=90 degrees



normal

Representations of Rotation

ПП

- (Unit) Quaternions
 - Extended from complex numbers
 - Three imaginary and one real part:
 - The imaginary parts satisfy:
- Reasons to use
 - Require less memory than rotation matrices
 - Easy to keep normalized
 - Smaller number of operations (but not always faster on modern CPUs)

$$\boldsymbol{q} = q_0 + q_1 \boldsymbol{i} + q_2 \boldsymbol{j} + q_3 \boldsymbol{k},$$

$$\begin{cases} i^{2} = j^{2} = k^{2} = -1 \\ ij = k, ji = -k \\ jk = i, kj = -i \\ ki = j, ik = -j \end{cases}$$

Operations:

$$\begin{array}{ll} \boldsymbol{q} = q_0 + q_1 i + q_2 j + q_3 k, & \boldsymbol{q} = [s, \boldsymbol{v}], & s = q_0 \in \mathbb{R}, \boldsymbol{v} = [q_1, q_2, q_3]^T \in \mathbb{R}^3, \\ q_a \pm q_b = [s_a \pm s_b, \boldsymbol{v}_a \pm \boldsymbol{v}_b]. & q_a^* = s_a - x_a i - y_a j - z_a k = [s_a, -\boldsymbol{v}_a]. \\ q_a q_b &= s_a s_b - x_a x_b - y_a y_b - z_a z_b & \|\boldsymbol{q}_a\| = \sqrt{s_a^2 + x_a^2 + y_a^2 + z_a^2}. \\ &+ (s_a x_b + x_a s_b + y_a z_b - z_a y_b) i & \\ &+ (s_a y_b - x_a z_b + y_a s_b + z_a x_b) j & \boldsymbol{q}^{-1} = \boldsymbol{q}^* / \|\boldsymbol{q}\|^2. \\ &+ (s_a z_b + x_a y_b - y_b x_a + z_a s_b) k. & \\ \boldsymbol{q}_a q_b = [s_a s_b - \boldsymbol{v}_a^T \boldsymbol{v}_b, s_a \boldsymbol{v}_b + s_b \boldsymbol{v}_a + \boldsymbol{v}_a \times \boldsymbol{v}_b]. & \\ \end{array}$$

Reasons to use Matrix Groups

ТШ

- Unified representation of many transformations
 - rotation SO(3)
 - rigid body transformations SE(3)
 - scaling Sim(3)
 - and others
- Easy concatenation of transformations with matrix multiplication
- No singularities
- Overparametrized, but for optimisation minimal representation of updates can be used.

The Orthogonal Group O(n)



A matrix $A \in \mathcal{M}(n)$ is called **orthogonal** if it preserves the inner product, i.e.

$$\langle Ax, Ay \rangle = \langle x, y \rangle, \forall x, y, \in \mathbb{R}^n$$

The set of all orthogonal matrices forms the **orthogonal group** O(n), which is a subgroup of GL(n). For an orthonormal matrix R we have

$$\langle Rx, Ry \rangle = x^T R^T Ry = x^T y \ \forall x, y, \in \mathbb{R}^n.$$

Therefore we must have $R^T R = R R^T = I$, in other words:

 $O(n) = \{ R \in GL(n) \mid R^T R = I \},\$

The above identity shows that for any orthogonal matrix R we have $det(R^T R) = (det(R))^2 = det(I) = 1$, which means $det(R) \in \{\pm 1\}$.

The subgroup of O(n) with det(R) = 1 is called the **special orthogonal group** SO(n). In particular SO(3) is the group of all 3-dimensional **rotation matrices**.

The Affine Group *A*(*n*)



An affine transformation $L : \mathbb{R}^n \to \mathbb{R}^n$ is defined by a matrix $A \in GL(n)$ and a vector $b \in \mathbb{R}^n$ such that:

$$L(x) = Ax + b.$$

The set of all such affine transformations is called the **affine group of dimensions n**, denoted by A(n). L defined above is not a linear map unless b = 0. By introducing homogenous coordinates to represent $x \in \mathbb{R}^{n+1}$, L becomes a linear mapping from

$$L: \mathbb{R}^{n+1} \to \mathbb{R}^{n+1}; \quad \begin{pmatrix} x \\ 1 \end{pmatrix} \to \begin{pmatrix} A & b \\ 0 & 1 \end{pmatrix} \begin{pmatrix} x \\ 1 \end{pmatrix}.$$

A matrix $\begin{pmatrix} A & b \\ 0 & 1 \end{pmatrix}$ with $A \in GL(n), b \in \mathbb{R}^n$ is called an **affine matrix**. It is an element of GL(n + 1). The affine matrices for a subgroup in GL(n + 1).

Rigid-Body Motion

ТШП

A **rigid-body motion** (or rigid-body transformation) is a family of maps $g_t : \mathbb{R}^3 \to \mathbb{R}^3; X \to g_t(X), t \in [0,T],$

which preserve the norm and cross product of any two vectors:

- $|g_t(v)| = |v|, \forall v \in \mathbb{R}^3$,
- $g_t(u) \times g_t(v) = g(u \times v), \forall u, v \in \mathbb{R}^3$.

Since norm and scalar product are related by the polarisation identity

$$\langle u, v \rangle = \frac{1}{4} (|u + v|^2 - |u - v|^2),$$

once can also state that a rigid-body motion is a map which preserves inner product and cross product. As a consequence, rigid-body motions also preserve the triple product

$$\langle g_t(u), g_t(v) \times g_t(w) \rangle = \langle u, v \times w \rangle, \forall u, v, w \in \mathbb{R}^3,$$

which means that they are volume-preserving.

Representation of Rigid-body Motion



Does the above definition lead to a mathematical representation of rigid-body motion?

Since it preserves length and orientation, the motion g_t of a rigid body is sufficiently defined by specifying the motion of a Cartesian coordinate frame attached to the object (given by an origin and orthonormal orientation vectors $e_1, e_2, e_3 \in \mathbb{R}^3$). The motion of the origin can be represented by **translation** $T \in \mathbb{R}^3$, whereas the transformation of the vectors e_i is given by new vectors $r_i = g_t(e_i)$.

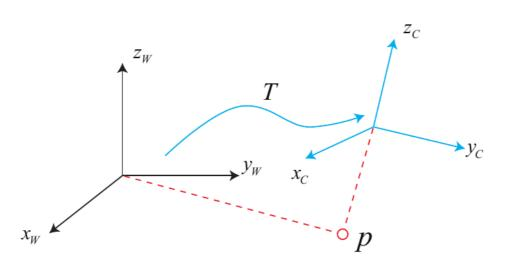
Scalar and cross product of these vectors are preserved:

$$r_i^T r_j = g(e_i)^T g(e_j) = e_i^T e_j = \delta_i j, \ r_1 \times r_2 = r_3.$$

The first constraint amounts to the statement that the matrix $R = (r_1, r_2, r_3)$ is an **orthogonal (rotation) matrix**: $R^T R = RR^T = I$, whereas the second property implies that det(R) = +1, in other words: R is an element of the group $SO(3) = \{R \in \mathbb{R}^3 \mid R^T R = I, det(R) = +1\}$.

Thus the rigid-body motion g_t can be written as:

$$g_t(x) = Rx + T.$$



The Euclidean Group *E*(*n*)



A Euclidean transformation $L : \mathbb{R}^n \to \mathbb{R}^n$ is defined by an orthogonal matrix $R \in O(n)$ and a vector $T \in \mathbb{R}^n$:

$$x \to Rx + T$$
.

The set of all such transformation is called the Euclidean group E(n). It is a subgroup of the affine group A(n). Embedded by homogenous coordinates we get:

$$E(n) = \left\{ \begin{pmatrix} R & T \\ 0 & 1 \end{pmatrix} \middle| R \in O(n), T \in \mathbb{R}^n \right\}.$$

If $R \in SO(n)$, then we have the **special Euclidean group** SE(n). In particular, SE(3) represents the rigid-body motions in \mathbb{R}^3 .

In summary:

$$SO(n) \subset O(n) \subset GL(n), SE(n) \subset E(n) \subset A(n) \subset GL(n+1).$$

Sophus Library

}

```
#include <iostream>
#include <Eigen/Core>
#include <sophus/so3.h>
#include <sophus/se3.h>
int main(int argc, char* argv[]){
    Eigen::Matrix3d R mat;
    R mat << 1, 0, 0, 0, 1, 0, 0, 1;
    Sophus::SO3d R w c(R mat); // Rotation from camera to world
    std::cout << "R w i:\n" << R w c.matrix() << std::endl;</pre>
    Eigen::Vector3d t w c;
    t w c << 1, 2, 3;
    std::cout << "t: " << t w c.transpose() << std::endl;</pre>
    Sophus::SE3d T W C(
        Rwc,
        t w c); // Rigid body transformation from camera to world
    std::cout << "T w c:\n" << T w c.matrix() << std::endl;</pre>
    Eigen::Vector3d p c; // Point in the camera coordinate frame
    p c << 1, 1, 10;
    Eigen::Vector3d p w = T w c * p c; // Should be (2, 3, 13)
    Eigen::Vector4d p w hom =
        Twc.matrix() * pc.homogeneous(); // Should be (2, 3, 13, 1)
    std::cout << "p w: " << p w.transpose() << std::endl;</pre>
    std::cout << "p_w_hom: " << p_w_hom.transpose() << std::endl;</pre>
    Eigen::Vector3d p c new = T w c.inverse() * p w; // Should be (1, 1, 10)
    std::cout << "p_c_new: " << p_c_new.transpose() << std::endl;</pre>
    return 0;
```

Exponential Coordinates of Rotation

We will now derive a representation of an **infinitesimal rotation**. To this end, consider a family of rotation matrices R(t) which continuously transform a point from its original location (R(0) = I) to a different one.

$$X_{trans}(t) = R(t)X_{orig}$$
, with $R(t) \in SO(3)$.

Since $R(t)R(t)^T = I$, $\forall t$, we have $\frac{d}{dt}(RR^T) = \dot{R}R^T + R\dot{R}^T = 0 \implies \dot{R}R^t = -R\dot{R}^T.$

Thus, $\dot{R}R^T$ is a **skew-symmetric matrix**. As shown in the section about the ^ operator, this implies that there exists a vector $w(t) \in \mathbb{R}^3$ such that:

$$\dot{R}(t)R^{T}(t) = \hat{w}(t) \iff \dot{R}(t) = \hat{w}(t)R(t).$$

Since R(0) = I, it follows that $\dot{R}(0) = \hat{\omega}(0)$. Therefore the **skew-symmetric matrix** $\hat{w}(0) \in so(3)$ gives the **first order approximation** of a rotation:

$$R(dt) = R(0) = dR = I + \hat{w}(0)dt.$$



The above calculation showed that the effect of any infinitesimal rotation $R \in SO(3)$ can be approximated by an element from the space of skew-symmetric matrices

$$so(3) = \{ \hat{w} \mid w \in \mathbb{R}^3 \}.$$

The rotation group SO(3) is called a Lie group. The space so(3) is called Lie algebra.

<u>Def.</u>: A Lie group (or infinitesimal group) is a smooth manifold that is also a group, such that the group operations multiplication and inversion are smooth maps.

As shown above: The Lie algebra so(3) is the tangent space at the identity of the rotation group SO(3).

An **algebra over a field** *K* is a vector space *V* over *K* with multiplication on the space *V*. Elements \hat{w} and \hat{v} of the Lie algebra generally do not commute. One can define the Lie bracket

 $[\,.\,,.\,]:so(3)\times so(3)\to so(3); [\hat{w},\hat{v}]=\hat{w}\hat{v}-\hat{v}\hat{w}.$

The Exponential Map



Given the infinitesimal formulation of rotation in terms of the skew-symmetric matrix \hat{w} , is it possible to determine a useful representation of the rotation R(t)? Let us assume \hat{w} is constant in time.

The differential equation system

$$\begin{cases} \dot{R}(t) = \hat{w}R(t), \\ R(0) = I. \end{cases}$$

has the solution

$$R(t) = \exp(\hat{w}t) = \sum_{n=0}^{\infty} \frac{(\hat{w}t)^n}{n!} = I + \hat{w}t + \frac{(\hat{w}t)^2}{2!} + \dots,$$

which is a rotation around the axis $w \in \mathbb{R}^3$ by an angle of t (if |w| = 1). Alternatively, one can absorb the scalar $t \in \mathbb{R}$ into the skew symmetric matrix \hat{w} to obtain $R(t) = \exp(\hat{v})$ with $\hat{v} = \hat{w}t$. This **matrix exponential** therefore defines a map from the Lie algebra to the Lie group:

$$\exp: so(3) \to SO(3); \ \hat{w} \to \exp(\hat{w}).$$

The Logarithm of SO(3)



As in the case of real analysis one can define an inverse function to the exponential map by the logarithm. In the context of Lie groups, this will lead to a mapping from the Lie group to the Lie algebra. For any rotation matrix $R \in SO(3)$, there exists $w \in \mathbb{R}^3$ such that $R = \exp(\hat{w})$. Such an element is denoted by $\hat{w} = \log(R)$.

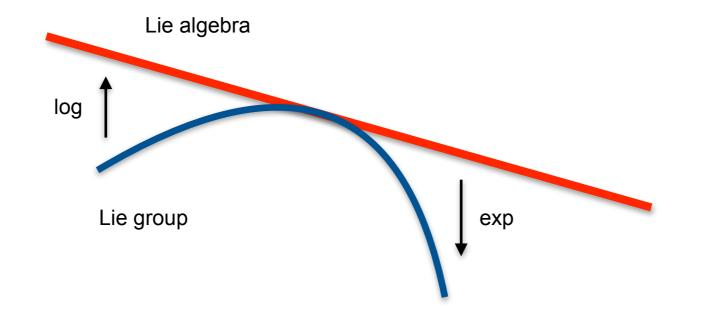
If $R = (r_{ij}) \neq I$, then an appropriate *w* is given by:

$$|w| = \cos^{-1} \left(\frac{\operatorname{trace}(R) - 1}{2} \right), w = \frac{|w|}{2\sin(|w|)} \begin{pmatrix} r_{32} - r_{23} \\ r_{13} - r_{31} \\ r_{21} - r_{12} \end{pmatrix}.$$

For R = I, we have |w| = 0, i.e. a rotation by an angle 0. The above statement says: Any orthogonal transformation $R \in SO(3)$ can be represented by rotating by and angle |w| around an axis $\frac{w}{|w|}$ as defined above.

Obviously the above representation is not unique since increasing the angle by multiples of 2π will give the same rotation *R*.

Schematic Visualization of Lie Group and Algebra



<u>Def.</u>: A Lie group is a smooth manifold that is also a group, such that the group operations multiplication and diversion are smooth maps.

<u>Def.</u>: The tangent space to a Lie group at the identity element is called the associated **Lie algebra**.

The mapping from the Lie algebra to the Lie group is called the **exponential map**. Its inverse is called **logarithmic map**.

Rodrigues' Formula



We have seen that any rotation can be computed by $R = \exp(\hat{w})$. There exists a closed-form version of the exponential map for $\hat{w} \in so(3)$

$$\exp(\hat{w}) = I + \frac{\sin(|w|)}{|w|} \hat{w} + \frac{1 - \cos(|w|)}{|w|^2} \hat{w}^2.$$

This is known as **Rodrigues' formula**.

Proof: Let
$$t = |w|$$
 and $v = \frac{w}{|w|}$. Then
 $\hat{v}^2 = vv^T - I, \ \hat{v}^3 = -\hat{v}, \dots,$
and
 $\exp(\hat{w}) = \exp(\hat{v}t) = I + \underbrace{\left(t - \frac{t^3}{3!} + \frac{t^5}{5!} - \dots\right)}_{\sin(t)} \hat{v} + \underbrace{\left(\frac{t^2}{2!} - \frac{t^4}{4!} + \frac{t^6}{6!} - \dots\right)}_{1 - \cos(t)} \hat{v}^2.$

Lie Algebra for SE(3)



Given a continuous family of rigid-body transformation

$$g: \mathbb{R} \to SE(3); g(t) = \begin{pmatrix} R(t) & T(t) \\ 0 & 1 \end{pmatrix} \in \mathbb{R}^{4 \times 4},$$

we consider

$$\dot{g}(t)g^{-1}(t) = \begin{pmatrix} \dot{R}R^T & \dot{T} - \dot{R}R^TT \\ 0 & 0 \end{pmatrix} \in \mathbb{R}^{4 \times 4}.$$

As in the case of SO(3), the matrix $\dot{R}R^T$ corresponds to some skew-symmetric matrix $\hat{w} \in so(3)$. Defining a vector $v(t) = \dot{T} - \hat{w}T(t)$, we have:

$$\dot{g}(t)g^{-1}(t) = \begin{pmatrix} \hat{w}(t) & v(t) \\ 0 & 0 \end{pmatrix} = \hat{\xi}(t) \in \mathbb{R}^{4 \times 4}.$$

The matrix $\hat{\xi} \in se(3)$ is called twist and can be parametrized with twist coordinates $\xi \in \mathbb{R}^6$.

$$\hat{\xi} = \begin{pmatrix} v \\ w \end{pmatrix}^{\wedge} = \begin{pmatrix} \hat{w} & v \\ 0 & 0 \end{pmatrix} \in \mathbb{R}^{4 \times 4}, \ \begin{pmatrix} \hat{w} & v \\ 0 & 0 \end{pmatrix}^{\vee} = \begin{pmatrix} v \\ w \end{pmatrix} = \xi \in \mathbb{R}^{6}.$$

Exponential map and Logarithm for SE(3)

Similarly to SO(3) any rigid body transformation can be (not uniquely) represented by $R = \exp(\hat{\xi})$. There exists a closed-form version of the exponential map for $\hat{\xi} = {\binom{v}{w}}^{\wedge} \in se(3)$:

$$\exp(\hat{\xi}) = \begin{pmatrix} \exp(\hat{w}) & Jv \\ 0 & 1 \end{pmatrix},$$

where J is the left Jacobian of SO(3) and can be computed in closed form:

$$J = I + \frac{1 - \cos(\theta)}{\theta^2} \hat{w} + \frac{\theta - \sin(\theta)}{\theta^3} \hat{w}^2,$$

where $\theta = |w|$.

The logarithm also has a closed-form solution:

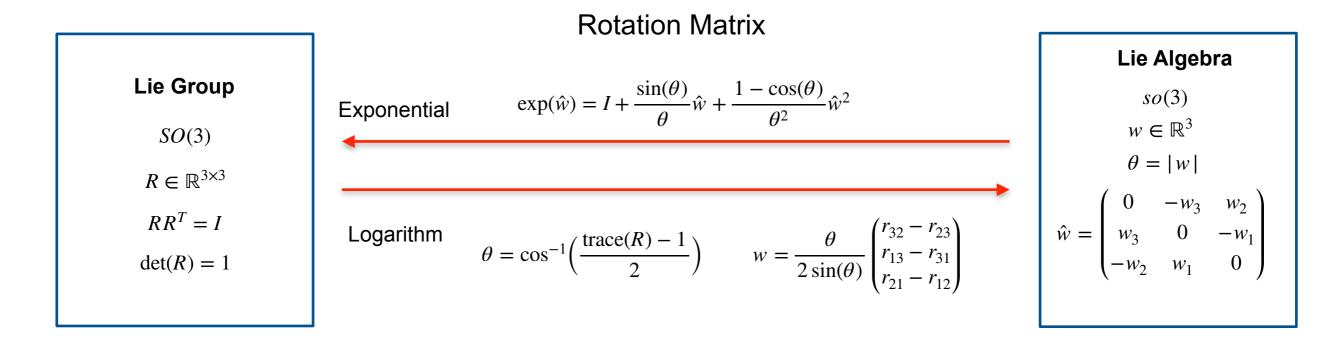
$$\begin{pmatrix} v \\ w \end{pmatrix} = \log \begin{pmatrix} R & t \\ 0 & 1 \end{pmatrix}^{\vee}$$

In this case we first find $w = \log(R)^{\vee}$ with SO(3) logarithm and then $v = J^{-1}t$, where the inverse Jacobian also has a closed form:

$$J^{-1} = I - \frac{1}{2}\hat{w} + \left(\frac{1}{\theta^2} - \frac{1 + \cos(\theta)}{2\theta\sin(\theta)}\right)\hat{w}^2$$

Lie Group and Algebra Summary





Rigid Body Transform Matrix

Lie Group
SE(3)

$$T \in \mathbb{R}^{4\times4}$$

$$T = \begin{pmatrix} R & t \\ 0 & 1 \end{pmatrix}$$

$$exp(\hat{\xi}) = \begin{pmatrix} exp(\hat{w}) & Jv \\ 0 & 1 \end{pmatrix}$$

$$J = I + \frac{1 - \cos(\theta)}{\theta^2} \hat{w} + \frac{\theta - \sin(\theta)}{\theta^3} \hat{w}^2$$

$$Exponential$$

$$f = I + \frac{1 - \cos(\theta)}{\theta^2} \hat{w} + \frac{\theta - \sin(\theta)}{\theta^3} \hat{w}^2$$

$$f = I = I + \frac{1 - \cos(\theta)}{\theta^2} \hat{w} + \frac{\theta - \sin(\theta)}{\theta^3} \hat{w}^2$$

$$f = I = I + \frac{1 - \cos(\theta)}{\theta^3} \hat{w}^2$$

$$f = I = I + \frac{1 - \cos(\theta)}{\theta^3} \hat{w}^2$$

$$f = I = I + \frac{1 - \cos(\theta)}{\theta^3} \hat{w}^2$$

$$f = I = I + \frac{1 - \cos(\theta)}{\theta^3} \hat{w}^2$$

$$f = I = I + \frac{1 - \cos(\theta)}{\theta^3} \hat{w}^2$$

Sophus Expmap and Logmap

```
#include <iostream>
#include <Eigen/Core>
#include <sophus/so3.h>
#include <sophus/se3.h>
int main(int argc, char* argv[]){
    Eigen::Vector3d rand vec3 =
        Eigen::Vector3d::Random() / 100.0; // Small random vector
    std::cout << "rand vec3: " << rand vec3.transpose() << std::endl;</pre>
    // Sophus also has a hat and vee operator, but exp and log already include them as shown below
    // Sophus::S03d::hat(rand_vec3);
    Sophus::SO3d rand R = Sophus::SO3d::exp(rand vec3);
    std::cout << "rand R:\n" << rand R.matrix() << std::endl;</pre>
    Eigen::Vector3d log rand R =
        rand R.log(); // Should be the same as rand vec3
    std::cout << "log rand R: " << log rand R.transpose() << std::endl;</pre>
    // Sophus::Vector6d is an alias for Eigen::Matrix<double, 6, 1>
    Sophus::Vector6d rand vec6 =
        Sophus::Vector6d::Random() / 100.0; // Small random vector
    std::cout << "rand vec6: " << rand vec6.transpose() << std::endl;</pre>
    Sophus::SE3d rand T = Sophus::SE3d::exp(rand vec6);
    std::cout << "rand T:\n" << rand T.matrix() << std::endl;</pre>
```

```
Sophus::Vector6d log_rand_T =
    rand_T.log(); // Should be the same as rand_vec3
std::cout << "log_rand_T: " << log_rand_T.transpose() << std::endl;
return 0;</pre>
```

Summary of Lie Groups

- Reasons to use Lie Groups
 - Unified representation of many transformations
 - rotation SO(3) SO(2)
 - rigid body transformations SE(3) SE(2)
 - scaling Sim(3) Sim(2)
 - and others
 - Easy concatenation of transformations with matrix multiplication
 - Easy applications
 - No singularities (because overparametrizes)
 - Minimal parametrisation of updates using Lie algebra coordinates (allows unconstrained optimization)

Local Parametrization in Ceres



```
class LocalParameterizationSE3 : public ceres::LocalParameterization {
public:
  virtual ~LocalParameterizationSE3() {}
  virtual bool Plus(double const* T raw, double const* delta raw,
                    double* T plus delta raw) const {
    Eigen::Map<SE3d const> const T(T raw);
    Eigen::Map<Vector6d const> const delta(delta raw);
    Eigen::Map<SE3d> T plus delta(T plus delta raw);
    T plus delta = T * SE3d::exp(delta);
    return true;
  }
 virtual bool ComputeJacobian(double const* T_raw,
                               double* jacobian raw) const {
    Eigen::Map<SE3d const> T(T raw);
    Eigen::Map<Eigen::Matrix<double, 7, 6, Eigen::RowMajor>> jacobian(
        jacobian raw);
    jacobian = T.Dx this mul exp x at 0();
    return true;
  }
  virtual int GlobalSize() const { return SE3d::num parameters; }
  virtual int LocalSize() const { return SE3d::DoF; }
};
```

Exercise 1

ТШ

In the first exercise you should:

- Review the history and current state of SLAM.
- Clone and set up the repository with the code for the practical course.
- Get familiar with CMake parameters used in the project.
- Implement exp and log functions without built-in Sophus functions.
- Enable the tests for this exercise and push your solution to the server for automatic evaluation
- Prove the formula of the Jacobian used in SE(3) exponential map.